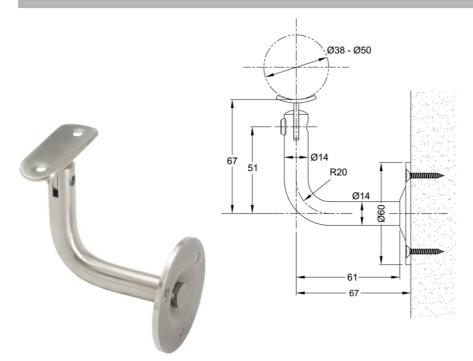


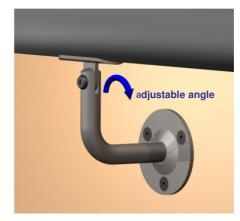


P& M Elbow Connector

EB01

Elbow Connector to wall

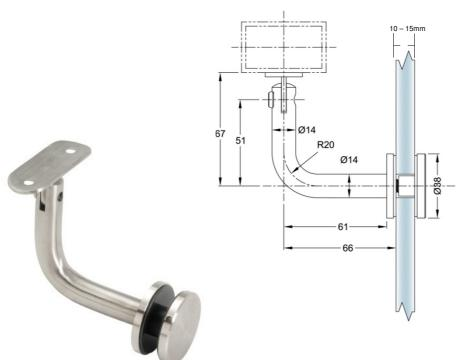




- Supports handrail connected to wall.
- Interchangeable rail attachment: flat or arc design
- · With adjustable angle
- Finishes: Satin Stainless Steel
- Material : SUS316

EB02

Elbow Connector to Glass



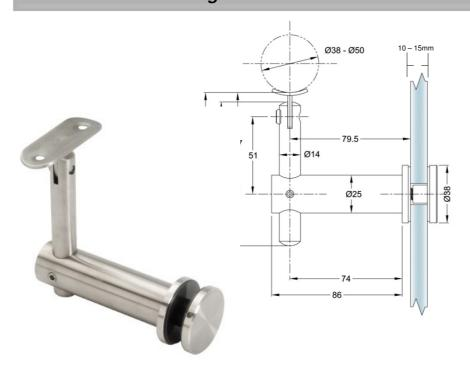



- Supports handrail connected to glass.
- Interchangeable rail attachment: flat or arc design
- · With adjustable angle
- Finishes: Satin Stainless Steel
- Material: SUS316
- 10 to 15mm glass thickness (refer to last page for glass preparation)

P& M Elbow Connector

EB03

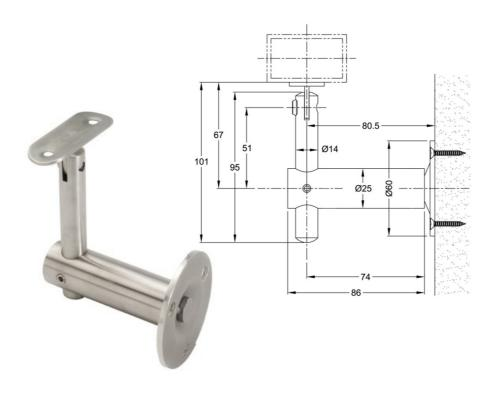
Elbow Connector to glass





- Supports handrail connected to glass.
- Interchangeable rail attachment: flat or arc design
- · With adjustable angle and
- adjustable height
- · Finishes: Satin Stainless Steel
- Material: SUS316
- 10 to 15mm glass thickness (refer to last page for glass preparation)

EBO4Elbow Connector to Wall

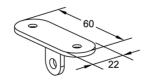


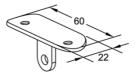


- · Supports handrail connected to wall.
- Interchangeable rail attachment: flat or arc design
- · With adjustable angle and
- Adjustable height
- · Finishes: Satin Stainless Steel
- Material: SUS316

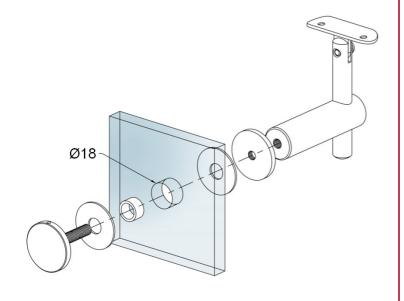
HANDRAIL ATTACHMENT:

FLAT EB-P(19) ARC EB-P(00)





GLASS PREPARATION



RELATED PRODUCTS



CONNECTORS



Preference Manufacturing Pte Ltd